

Until one has loved an animal,a part of one's soul remains unawakened '

Jam Activity




DHRUV SAINI


Construe working 2 Villiant do you know obad avinder? ariends bress in porest. prinds are very damperous. p wild animals eat flest. privale hurd for those beat a













Jiya Rawat




Rhythm I

A speaking activity was conducted by students of class II about their favourite animal, they used props headgear and masks of their favourite animal.

Creative writing on Wild animals was done by students to enhance their writing skills.







		()EH
Norther Games	Fiddetien	6) 42+11-53
10 55 ± 1 0 = 6	5	+ 1 5 3
10 55 +10 65		w 99+10=109
0.55747=0	1021	49 + 20 109
		w22+10=32
+ 4 + 202		2 2 + 40 3 2

Mahi

Add Some Fireworks

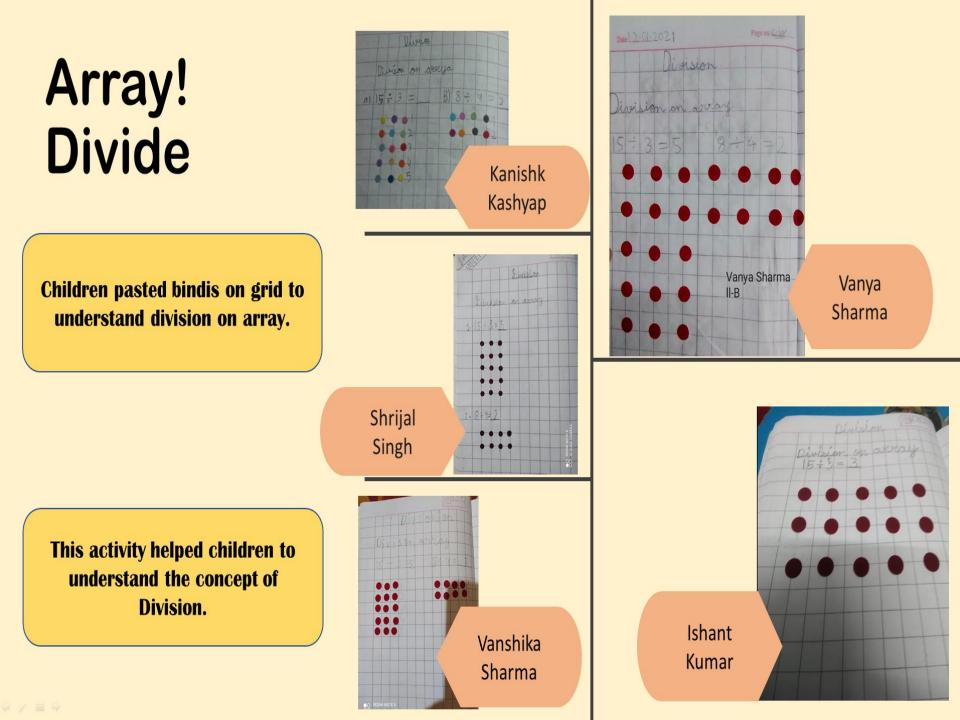
Children celebrated new year by having paper fire works in class.

Harshita Bhat

They threw number cards in air and added all the numbers which fell upside-down.

Soham

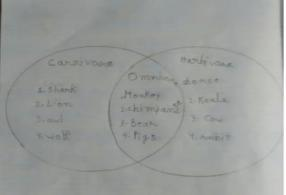
Darshan




Tomoresting Applied particles Applied Applied Arthonis E.g. cat. Ripds. Menkoy, Fish, Fish, Insects ligand wholes tode

nimals that Animals/ time Engin

Animals that mimals mimals the on fields that that live that live we on land land. mosely spend on bees in water and water hoth .







EVS Activities













Welcome to my Creative world!



Fun with Food Chain



Rhythm Chaudhary



Ujjwal Singh





Deepanshu Sahwal



Aditya kr. Singh



Misuk Biswas



EVS

Vedant Negi



Minha Khan



 छात्रों ने अपनी पसंद के जानवरों के मुखौटे बनाकर कुछ वाक्य बोले ।



RIYANSH









DEEPANSHU SEHWAL



IKSHITA



RHYTHM

RISHAAN JAISWAL



DHRUV

Think Green National Bird day 5th January, Penguin Awareness day 20th January

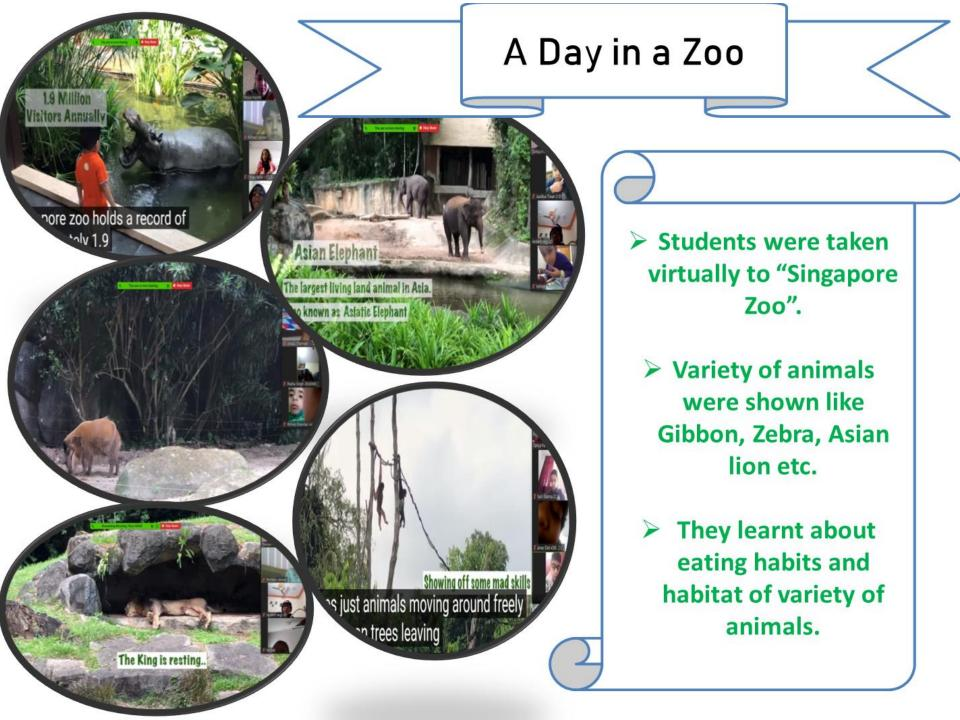


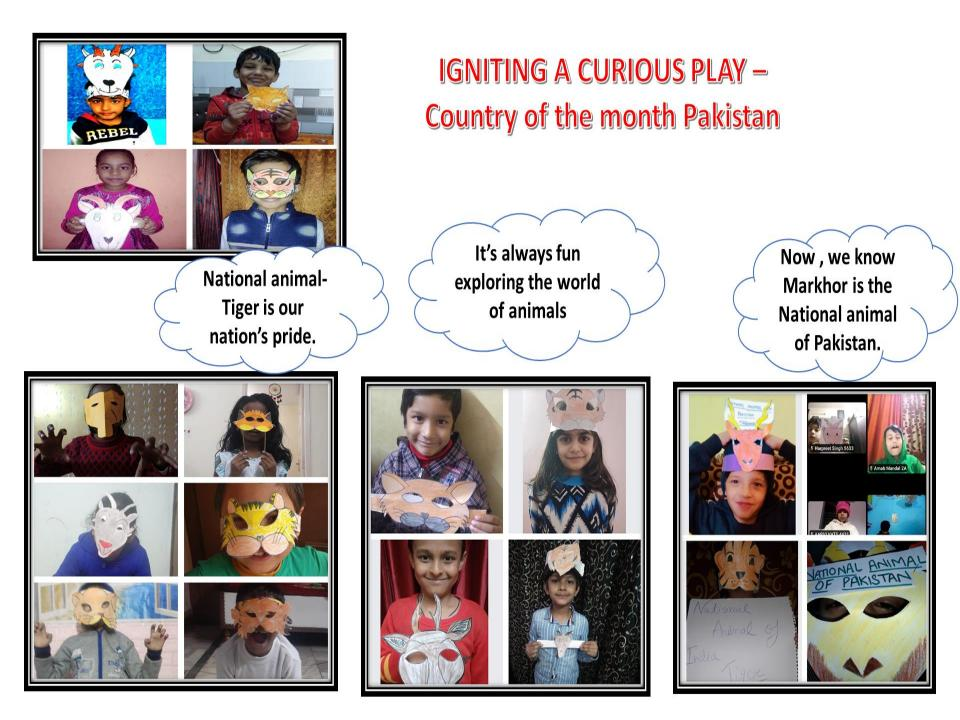
To spread awareness about birds and Penguins, these special days were celebrated by the students. They made beautiful finger puppets and expressed their thoughts flawlessly.

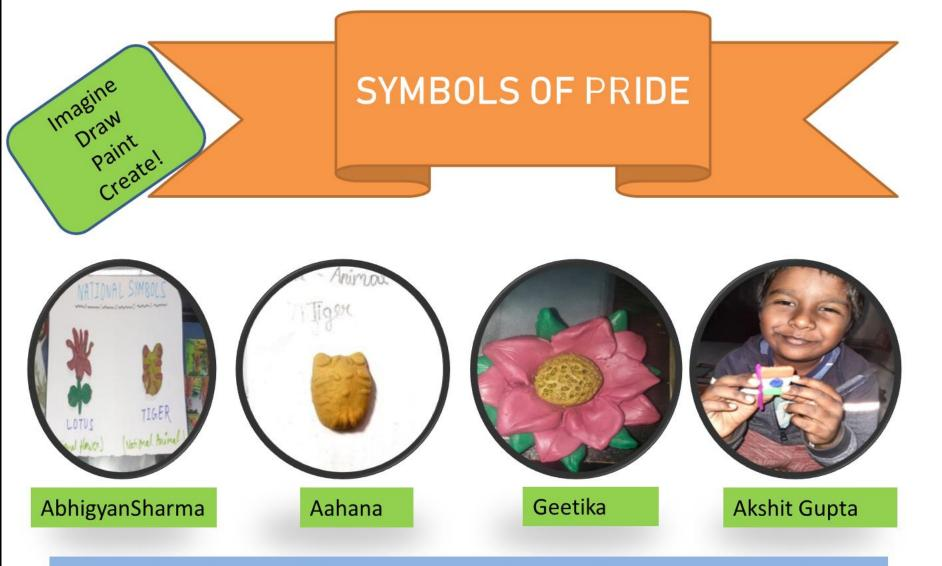













To make the children aware about the history and significance of National symbols, these symbols were made in Art class with the help of clay.

Computer Activity Class 2











LET YOUR CREATIVITY, SWIM TO THE SHORE...



00

LIFE SKILLS ACTIVITIES





