

EAST POINT SCHOOL





















ENGLISH WEEK

BINGO COP can top mop tan Den HOP POP van

BINGO GAME



KIT CARDS



IT WAS AN AMAZING **EXPERIENCE FOR KIDS** TO LEARN THROUGH DIFFERENT ACTIVITIES. BINGO GAME WAS LOVED BY KIDS. THEY **RECITED RHYMES AND** ALSO CRAETED STORIES OF THEIR OWN.

SELF COMPOSED STORY

RHYME RECITATION

FVS Theme -TRANSPORT
Students of KG showcased their transport learning activity by making model of bus, origami boat and traffic light. They also expressed few lines about different types of transport in show & Tell activity. Quiz was conducted where students participated and enjoyed. Worksheet was also completed by all students of KG. Children also learned about traffic rules as part of activity.



Model Making of Bus



Recitation



Origami - Boat



Show & Tell



Traffic Rules

Worksheet

Addition Activity

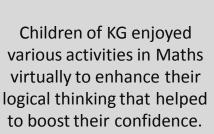
MATHS ACTIVITIES













Project work



Book work







Masked- up

Role play activity on endangered animals was conducted in the 'Think Green' class wherein children spoke two lines about the importance of these animals. The children participated enthusiastically.



RUDR











AAARUSH

ANANYA

KHUSHANK

AMAYA JOSHI

A







VIRTUAL FIELD TRIP

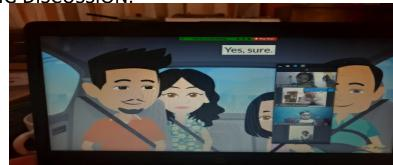
A VIRTUAL TOUR TO THE RAIL MUSEUM, AIRPORT AND HARBOUR WAS ORGANISED FOR OUR KINDERGARTEN CHILDREN. A VARIETY OF MATERIALS SUCH AS VIDEOS, TEXTS, STILL PICTURES AND INTERACTIVE WEB CONTENT WERE USED EFFECTIVELY.

CHILDREN ALSO SHARED THEIR EXPERIENCES OF TRAVELLING THROUGH DIFFERENT VEHICLES AND














TIPPIE THE DUMP TRUCK

Story telling is an effective tool for learning and development in kids. It creates empathy in them, helps with their brain development and lays the groundwork for the development of social, communication and interpersonal skills to encourage creative thinking and problem-solving abilities.







DUSSEHRA CELEBRATION

RAMAYANA CHARACTERS



PUPPET SHOW

Our kids can sense the festive vibes.

To celebrate the victory of good over evil, our kids made Ravana by using paper cutouts.

They watched Ramayana through a puppet show.

It was a visual treat to see them dressed up as RAMAYANA CHARACTERS.
Follow-up Activity:
Quiz



RAVANA CRAFT



DANCE

LEARN THROUGH PLAY



Using shapes to create tranport



Dancing to the tunes of traffic lights



Making models of different transport using clay





Car Washing activity



Using edibles to make vehicles

Keeping transport as the theme, lot of hands- on activities were introduced in Life Skill session where both Nursery & KG kids learnt about different vehicles, its usage, traffic signals and its rules. It was a fun-filled session.