East Point School Class 1 Holiday Homework Insects



Dear Children,

The summer break is here and now is the time to have fun and enjoy yourself. It is the time to spend with your family and friends, however do not step out of your houses. It is also a time that you can utilize in learning about new things in a fun filled way. A number of exciting activities and tasks related to the insect world have been planned for you to encourage learning in an interesting way.

But before we start let us keep in mind some important things:


- ✓ Keep yourself and your surroundings clean and hygienic.
- ✓ Play indoor games and have a good time with your family members.
- ✓ Don't have junk food.

- ✓ Drink lots of water
- ✓ Wear light coloured cotton clothes
- ✓ Wash hands frequently using soap for at least 20 seconds.
- ✓ Don't go to crowded places and wear masks.
- ✓ Complete your homework in A4 sheets and keep in a folder.



Insects are the largest part of the animal kingdom. They are found in every corner of the earth. They can be seen in the soil and on the leaves. We can even see them in our homes for example- ants, flies, mosquitoes etc. Most insects have two or four wings and six legs. Many of them are beautifully coloured. Let us learn more about these insects.

We all have met our little insects in some way or the other. Let us go through this poem to know more about them:





Ladybirds and Butterflies
Buzzing Bees up in the sky
Teeny, Tiny little Ants
Crawling up and down the plants,



In the sky and on the ground





Out of these insects, one moved out into Hannah's garden. Let us read the rebus story to understand what happened next:

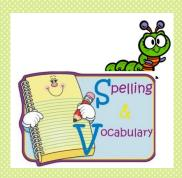


Fill in the blanks in the given box by reading the text:

1. Hannah saw a	_ in the
2. Hannah put the ladybug in the	and brought it
3. Hannah returned to	and picked some

Look for 5 naming words and 5 action words from the story and write in the table given below:

	Naming Words	Action Words
1		
2		
3		
4		
5		




Go through the link given below and know about many more insects from Hannah's garden.

https://www.youtube.com/watch?v=tksBMUzZUAs



Since you know so many insects now, why not fill in the missing vowels for each of the following words.



Draw your favourite insect.

Using the help box, write three lines about your favourite insect.

1. _____

Help Box

2. _____

This, That, jump, eat, fly, is, colour, small, big

3. _____

Let us do some actions performed by these insects.













Let us slide like a snail

Let us **fly** like a butterfly

Let us **jump** like a cricket

Let us blink like a firefly

Let us buzz like a bee

Let us flutter like a ladybug

Some of these insects crept out of the jungle and had their own stories, too. Go through the links given below to listen/read these interesting stories:

- The Elephant and the Ant https://www.youtube.com/watch?v=6jMfDI8fi9c&feature=youtu.be
- The Very Hungry Caterpillar https://youtu.be/btFCtMhF3il
- The Ant and The Grasshopper https://www.youtube.com/watch?v=L8 ZwBGntBw&feature=voutu.be



Time to be CREATIVE



Having learnt and seen so many insects, you can put in your ideas together and make a mask of your favourite insect. It can be a replica of an insect or you can imagine an insect yourself and give it a face.

Know some more amazing facts about the insects.

Insect has three parts – chest, stomach and head.



It has two antennae and six legs.

It eats leaves, seeds and other insects.


Some common insects are ant, flies and mosquitoes.

Fill up the blanks in the box to understand how much you know about the insect.

1. An insect haslegs and antennae.		
2 and are two insects.		
3. The three body parts of an insect are, and		
4. It likes to eat		

The body of an insect is very different. Let us try and label them using the help box.

head, eyes, wings, legs, antennae



As we live with our family in a house, insects also have their own house. Look at the insects given below and match it with its house with the help of different colours.



Spider



Honeybee



Mosquito



Cockroach



Ant



hill



hole



web




beehive



dirty water



Who am I?



I am green in colour.

I am an insect.

When I was small, I couldn't fly but now I have wings and can fly too.

I am a beautiful ______.



Click on the link given below to understand how a small caterpillar becomes a big butterfly. Based on this, make the beautiful lifecycle of a butterfly.

https://www.youtube.com/watch?v=O1S8WzwLPIM



Materials required -

- Paper plate or thermocol plate
- Any one of these (rice, pasta, rajma beans)
- Crayons, leaves, fevicol or glue, pencil, eraser, black sketch pen.

Some Fun Facts-

There are some insects that cannot fly.

They are known as wingless insects.

Some of them are ant and caterpillar.







Bumblebee is the highest-flying insect.


Spiders are not insects because it has eight legs.



Time to count our little ants. Look at the picture and solve:




Four honeybees are sitting on the branch while five are collecting honey from the hive. How many bees are there in total?



There are two ants on the ant house and four ants on the ground. How many ants are there in all?




There are 11 red ladybugs and 3 pink ladybugs. How many ladybugs are there in total?



I SPY
Let's find it out



Count the number of inscets and write the number and number name.



Number

Number Name

The insects are growing in numbers every day. Count the ones given below and write the number and the number names too.

Insects	Number	Number Name
	T O Number	
	T O Number	
	T O Number	

आपने ऊपर 'मकड़ी' को गिनकर पता लगाया कि 'मकड़ी रानी होती बड़ी सयानी, बुनती जाला पीती पानी' तो चलिए अब सुनते हैं उसकी एक कहानी - नीचे दी गई कहानी को पूरा करो -

पानी, बारिश, घास, मकड़ी, मधुमक्खी, जाला

एक बार की बात है ए	TO NOTE THE PROPERTY OF THE PR	अपना
		बना रही थी।
तभी ४ ^८ ८ <u> </u>	हुई और वह	<u> </u>
बह गई। उसी समय ए	—	ने उसे
	_में गिरा हुआ पाया उ	और उसने उसे वहाँ से
निकालकर	में रख क	र उसकी जान बचाई

आपने कौन–कौन से कीड़े–मकौड़े देखें हैं उनका चित्र बनाओ और नाम लिखो – अपने उँगलियों की सहायता से तितली बनाओ या घर पर रखी पुरानी चीज़ों से तित ली बनाओ और उसके ऊपर तीन वाक्य लिखो -उदाहरण के लिए यह देखें 8 ? 3

Now that you know so much about the insects, We are sure you will recognise them when you see them around you.

Stay safe, stay healthy and most importantly stay indoors.

Enjoy your summer break.

